
Unit 2

Mythical Creatures



MY LEARNING JOURNEY: ZOOM IN...

Subject: Art Year: 7 Unit: 2

AIMS

- To introduce students to another style of art
- To introduce 3D design and
- To discover how to produce an artist research.
 - Creating a unique design and final outcome.
- To explore compositon under a new theme.

DEVELOPING COURAGE

- Confidence to work independently
- Working together to help each other
- ÷ ķ
- Enjoying the process ۳

٥

WHAT WE KNOW/

Experimentation with medi Formal art elements and techniques. REMEMBER

tone, mark making, colour

theory, print making and

Composition design How to create final

composition.

PREVIOUS LEARNING

Formal elements in art:

 How to clean up Art equipment

Observational drawing

outcome.

П

o

MENDED READIN

- Harry and Zanna Goldhawk he Creature Graden By
- Imagine a Forest By Dinana Mintalipova

UP NEXT

 Develop skills in KS3 art club

outside Art 3! career board

CAREERS See our

- Contiune to develop Advancing skills in sculpture.
 - artist research skills
 - artists and cultures. To explore other





- To enjoy 'happy art accidents' and learn from them. equipment
 - transfer 2D to 3D design.

Garden

IMAGENE A FOREST

Habitat research Bring in a glass

nythical creatures for

writing stories about Humans have been

Although some of our

nost well-known

housand of years.

Mythical creature research

Homework's:

Binana Mintalipova

Hybrid - a thing made by combining two

different elements.

imagining impossible or improbable

Fantasy - the faculty or activity of

every country has its own

rom ancient Greece,

nythology originates

set of myths and legends

with some unique to

specific regions.

Habitats

- Jungle
- The sea
- Coral reef
- Forest
- Dessert
- Mountains

Snow

Pond

- Lakes
- Swamp
- Waterfall
- Rainforest Caves

Outer Space

A good read...

The Creature

Mythical - occurring in or characteristic of

Key words:

Supernatural - unnaturally or

myths or folk tales.

extraordinarily great.

Harry & Zanna Goldhawk

that seems removed from everyday life

Magical - beautiful or delightful in a way

NEWT SCAMANDER FANTASTIC BEASTS AND WHERE TO FIND THEM

K Rowling, illustrated by Olivia

nenech Gill



What are Mythical Creatures?

probably) not real, you're

that because they are

mythological creatures is

he beauty of drawing

their shapes, colours, and

the one who chooses

component of illustration

begins to emerge.

where the story telling

patterns - and this is

A legendary, mythical, and mythological creature, also human, whose existence has not or cannot be proved supernatural animal, often a hybrid, sometimes part and that is described in folklore but also in historical called a fabulous beast and fabulous creature, is a accounts before history became a science



An Introduction to Mythical Creatures

Trolls

If contemporary popular culture is to be believed, trolls are small, happy -go-lucky creatures with colourful hair who break into song and dance sporadically. Trolls' roots in Scandinavian folklore, however, tell a different story. In traditional mythology, these monstrous, somewhat humanoid beings were not so cheerful, and actually quite hostile. In these stories, they occupied castles, emerging only at night because exposure to sunlight meant either a horrifying death or a life forever suspended in stone. Certain landmarks in Norway are even said to have formed from a troll that got caught out in the sun.

In other tales, these brutish creatures dwelled in the mountains and boasted overstated facial features that mirrored that of a stereotypical Neanderthal. Still, in different regional stories were trolls who made their homes deep in underground caves. These were described as being even uglier, with stubby limbs, fat bellies and slime-covered skin from all the time spent below the Earth's surface. There's some disagreement as to whether the trolls of lore were all bad. But they have been described as being perfect thieves, entering homes under a cloak of invisibility to steal food and cause other mischief.

If there's one in particular that strikes fear in the hearts of children, however, it's Grýla, the Icelandic troll woman said to terrorize families during the jolliest time of year – Christmas. Stories are told of Grýla descending from her frigid mountain lair every December to snatch up



Fairies

Even before the term "fairy" (alternatively spelled "faerie" or "faery") entered the lexicon during the Middle Ages in Europe, different versions of the creature already existed in tales being passed down in regions around the world in both literature and oral traditions. Greek mythology had its nymphs. Irish folklore told of the leprechaun, an often grumpy, mischief-prone subtype of fairy. Look to the Samoans and indigenous people of the Americas, and you'll find folk characters that bear resemblance to what was, or is, considered a fairy. Many times, fairies — also known as the fae, wee folk, good folk or people of peace — were defined as any mystical creature taking a humanoid appearance.

But what do you think of when you imagine a fairy? The first image that likely springs to mind is of a diminutive, gossamer-winged sprite – often taking the form of a beautiful woman – who uses her magical pixie dust to perform benevolent deeds for humans. While this wholesome representation of fairies commonly populates children's storybooks in modern times, they actually have a darker and more sinister folkloric past. Some traditional stories from England, Ireland and Scotland, for example, depict these soulless, supernatural beings as wicked, temperamental entities that weren't above murder or kidnapping if you landed on their bad side. They're not always tiny, either. Depending on the region, fairies can be the size of a human, or even bigger.

As some of the fairy legends of western Europe go, if you come across a fairy ring – distinguished

Task 2



Centaurs

Centaurs are a race of creatures from Greek mythology that are part man and part horse, and were said to inhabit the mountains and forests of Thessaly and Arcadia. In the ancient tales, they were notorious for lawless barbarism, with a tendency to overindulge in drink and amorous pursuits – they represented the untamed, unchecked side of mankind. The exception to this was the famed centaur Chiron, tutor to the warrior Achilles, who was wise, civilized and kind. Chiron triumphed in burying his animalistic instincts and thus was able to attain a higher level of enlightenment. His story became a symbol of the possibility of living for the sake of others rather than for one's own self-interests.

The origin of these mythical beings may be based on the very real tradition in Thessaly of hunting bulls on horseback. In fact, some sources assert that the word "centaur" comes from the meaning "bull-killer". Thessaly also plays host to what might be the most popular tale involving centaurs: the creatures drink so much wine at the king of Lapithae's wedding that they attempt to ride off with his bride. A fierce battle ensues with the Lapiths, and the centaurs are handily defeated and driven away.

These battles between centaurs and gods or heroes – known as centauromachy – appear regularly in ancient Greek art, adorning pottery and temples. It's thought



Mythical Creature fairy tale

Task 4

- Find a picture of mythical creature that you like, either draw it or print it.
- Write your own folk tale about that mythical creature.

What to include:

- Write a folk story about how your chosen creature became a 'Mythical Creature'.
- Try to use your imagination.
- You can type or write your homework.
- Spelling and grammar is important.
- Think... Beginning, middle and end.
- Length: 100-200 words.

Extra Bonus points:

• For anyone who decorates their page to look like an old folk story page.





Complete the work on a piece of


Complete the paint splodges creating your own miniature





Mythical creatures are often hybrid—composed of parts of two or more










Task 7

Complete the drawings with your own mythical creature designs. Once you have drawn a light outline in pencil, colour them in. Be sure to include as much texture and



Artist Research—Maurice Sendak

Maurice Sendak was born on June 10, 1928 in New York City. The now-renowned children's author studied at the Art Students League and illustrated more than 80 books by other writers before authoring one himself. His most critically acclaimed work includes the dark and beloved story *Where the Wild Things Are*. Later in his career Sendak collaborated with Carole King on the musical *Really Rosie* and has done other work for the stage.

Beloved children's book author and illustrator Maurice Sendak grew up in Brooklyn, New York. The son of a dressmaker, he was a sickly child who started drawing to pass the time. Sendak excelled at art, landing a part-time job at All-American Comics while in high school.

While working on window displays for New York's famed toy store F.A.O. Schwarz in the late 1940s, Sendak met legendary children's book editor Ursula Nordstrom. She helped Sendak land his first job illustrating children's books. During the 1950s, he worked on books by such authors as Ruth Krauss and Else Holmelund Minarik.

In 1956, Sendak published *Kenny's Window*, the first children's book he both wrote and illustrated himself. Before long, he turned the children's book world upside down with his 1963 masterpiece *Where the Wild Things Are*. Sendak captured the public's imagination with this tale of a boy's journey into a strange land inhabited by grotesque yet appealing monsters.





















Copy one of the two drawings by Maurice Sendak. Draw a light outline in pencil first concentrating on shape and proportions. Once you have

Task 10


habitat that your own creature is	going to live	a in Bick a
		, 0
habitat and create a fact file page	on your cric	Sen'nabitat • Coral reef
		• Forest
My habitat is the		• Dessert
		• Snow
Facts about my habitat:		• Mountains
•		• Pond
•		• Lakes
•		• Swamp
		• Waterfall
•		• Caves
		• Rainforest
•		• Outer Space
•	Drawing of chosen habit	rat
A	bruwing or snooth manne	ut
·		
•		
•		
•		
•		
Drawing of chosen habitat		


Habitat designs: Create your own habitat terrarium (a mini world in a jar, see image examples). Explore a variety of ideas.



Task 11

Artíst Research Anka Buchler









Artist Research—Anka Buchler

ABOUT ANKA BÜCHLER

Anka Büchler is an illustrator and graphic designer living and working in Berlin. She is fascinated by the world of animals and fabels. Particularly impressed she is by the phenomenon of the Wolpertinger and their origin. This shy mythical creature consist of body parts of different native animals. It flits through the Bavarian Forest by night and only very rarely someone gets a glimpse of him. The birth of these unusual creatures should be

Task 12

Create your own collage in the style of Anka
Buchler. Use materials from papers and magazines. Cut them out and create your own fantastic creature.

